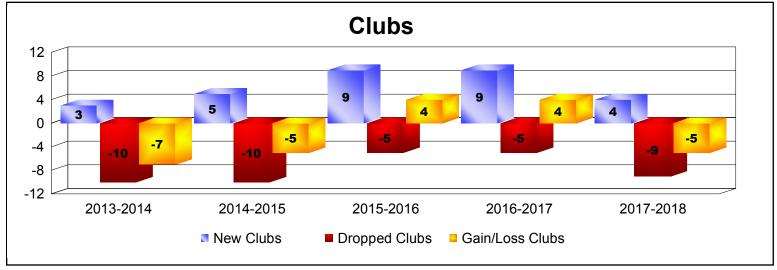
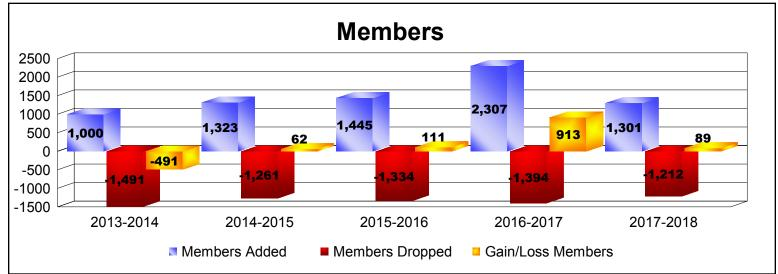
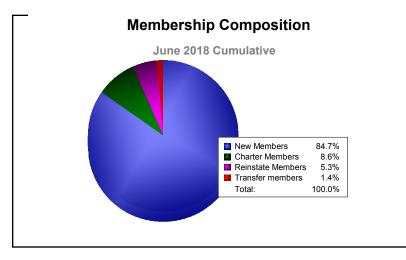
District 354 D

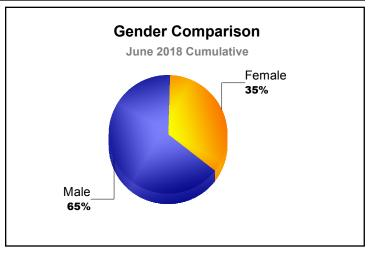
As of June 2018 Cumulative

Year	New Clubs	Dropped Clubs	Gain/ Loss Clubs	New Members	Charter Members	Reinstate Members	Transfer Members	Total Member Added	Total Members Dropped	Gain/ Loss Members
2013-2014	3	-10	-7	784	113	34	69	1000	-1491	-491
2014-2015	5	-10	-5	1072	154	50	47	1323	-1261	62
2015-2016	9	-5	4	1019	340	54	32	1445	-1334	111
2016-2017	9	-5	4	1886	350	48	23	2307	-1394	913
2017-2018	4	-9	-5	1102	112	69	18	1301	-1212	89
Average	6	-8	-2	1173	214	51	38	1475	-1338	137









MBR0065 Page 1 of 1 8/27/2018 9:23:54AM